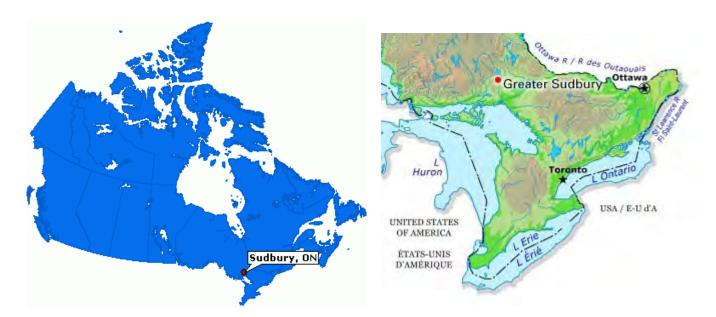
Canada's Intelligent Communities

Greater Sudbury









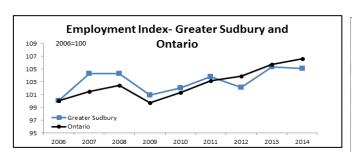
Top Industries by Employment Share Retail & wholesale trade 17.2% Health care and social assistance 15.4% Educational services 8.7% Accommodation and food services 8.3% Forestry, fishing, mining, quarrying, oil and gas 8.2% Source: Statistics Canada, Labour Force Survey

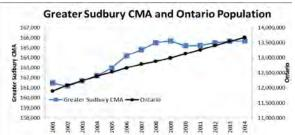




Labour Statistics	Current & Percent Change		
Labour Force	88,800, decreased 1.0% from 2013		
Employment	83,100, decreased 0.2% from 2013		
Unemployment Rate	6.4%, down 0.6% from 2013		

Source: Labour Force Survey 2014, Statistics Canada





Educational Attainment	Greater Sudbury		Ontario	
	% of age 25+	% 15-24	% of age 25+	% 15-24
Less than high school completion	6.3	22.8	6.7	23.3
High school graduate	18.5	22.8	19.7	29.8
Some post-secondary	4.3	24.1	4.7	19.8
Post-secondary certificate	48.6	23.5	35.4	16.2
University degree	21.6	0.0	33.5	10.9
Bachelor's Degree	15.4	0.0	21.5	9.8
Above Bachelor's	6.2	0.0	11.9	1.2

Source: Labour Force Survey 2014, Statistics Canada

